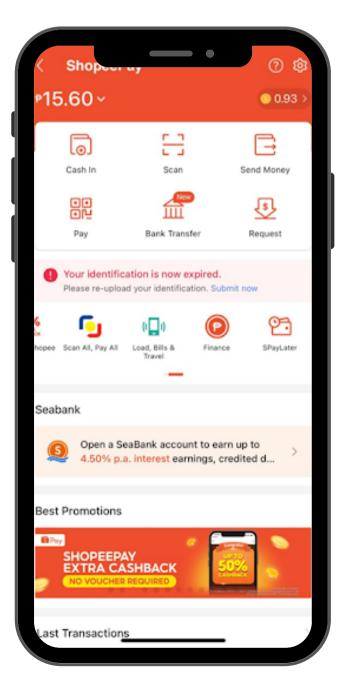
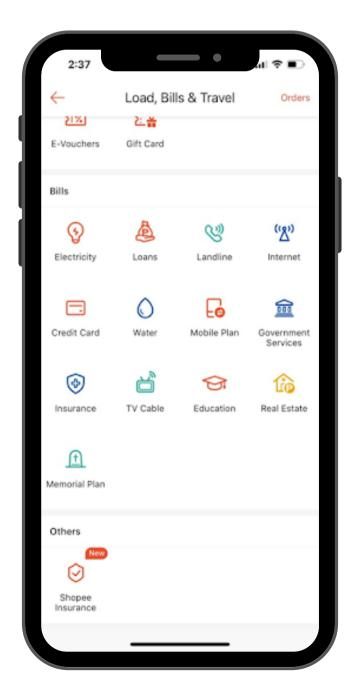


Conveniently pay your premiums anytime, anywhere using your Shopee Pay Account

1. Log in to your Shopee Pay account and click on Load, Bills & Travel



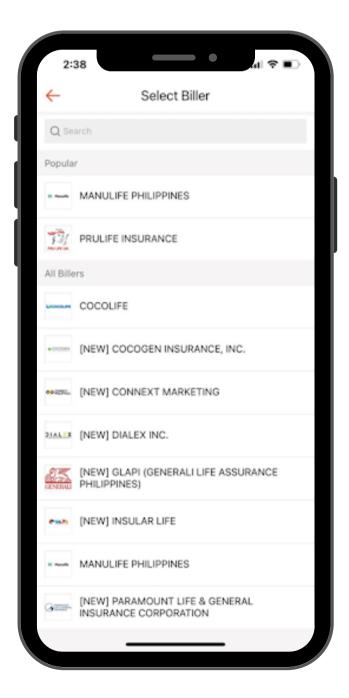
2. Click INSURANCE from the Bills category



How to Pay your Premiums using



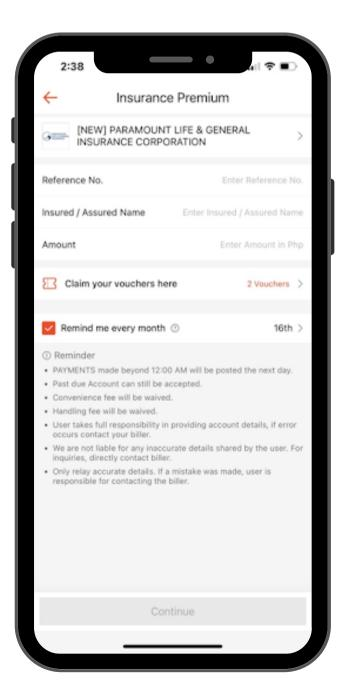
## 3. Look for Paramount Life in the list of Billers





Conveniently pay your premiums anytime, anywhere using your Shopee Pay Account

4. Refer to your Premium Notice and fill in the appropriate details



## 5. Make sure all information are correct before clicking Continue

2:39	
← Insurance	Premium
INSURANCE CORPOR	
Reference No.	12345678901234 📀
Insured / Assured Name	Kim Margot 💿
Amount	15 🕲
Claim your vouchers here	e 2 Vouchers >
Remind me every month (	D 16th >
<ul> <li>Reminder</li> <li>PAYMENTS made beyond 12:00</li> <li>Past due Account can still be ac</li> <li>Convenience fee will be waived.</li> <li>Handling fee will be waived.</li> <li>User takes full responsibility in p occurs contact your biller.</li> <li>We are not liable for any inaccur inquiries, directly contact biller.</li> <li>Only relay accurate details. If a r responsible for contacting the b</li> </ul>	cepted. providing account details, if error ate details shared by the user. For mistake was made, user is
Cont	inue

How to Pay your Premiums using



6. Click on Pay Now to complete your transaction. Save a copy of your receipt.

